Summary of Ph.D. thesis

Synthesis of steroidal azides and their Cu(I)-catalyzed dipolar cycloadditions

Zalán Kádár

Supervisors: Dr. habil. Éva Frank Prof. Dr. János Wölfling



Department of Organic Chemistry University of Szeged

Szeged

2012

1. Introduction and aims

One of the main driving force towards the preparation of steroidal compounds nowadays is the development of novel analogs with a biological target other than a hormone receptor, and therefore the reduction or elimination of unwanted hormonal effects. The synthetic tools for achievement of the above purpose are i) the synthesis of molecules lacking the functionalities necessary for effective binding to the hormone receptors; ii) modification of the binding ability by chemical transformation of the extant functional groups; iii) steric hindrance of the substrate-receptor interaction by chemical substitution; iv) altering the primary stereostructure or the number of ring members; and v) the design of heterocyclic derivatives that are not recognized by the receptor protein in consequence of their specific structure or the fact that their geometry differs from that of the natural hormones. Furthermore, experimental results during the past few years have revealed that a number of natural or synthetic steroidal heterocycles play important roles in complex signal transduction mechanisms, and therefore affect the proliferation of human cancer cells without influencing the division of intact cells.

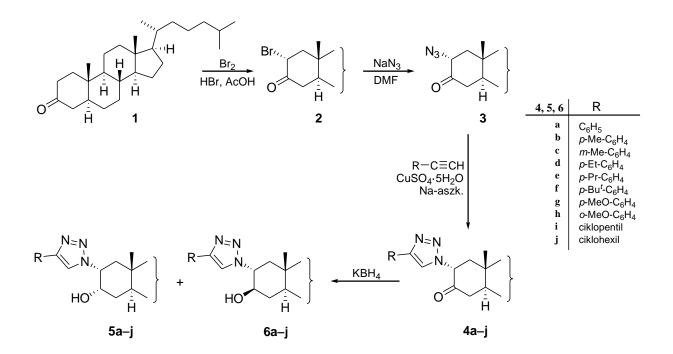
Based on the previous results as mentioned above, we set out to prepare novel *exo*heterocyclic steroidal derivatives containing a triazole ring. Our synthetic modifications were performed on ring A and ring D of the sterane skeleton, at the positions C-1, C-2, C-15, C-16 and C-17 respectively. Furthermore, determination of the optimal reaction conditions of 1,3dipolar cycloadditions and investigation the influence of the alkyne substituent on the intermolecular ring-closures were also planned. Our aim was to confirm the structures of all synthetized compounds by various spectroscopic methods and to screen these triazolyl derivatives *in vitro* for their activities against a panel of human cancer cell lines.

2. Experimental methods

Most of the reactions were carried out in millimolar scale, and monitored by thin-layer chromatography. The structures of all synthetized compounds were confirmed by ¹H and ¹³C NMR measurements and other spectroscopic methods (MS and in some cases IR). The crude products were purified by flash chromatography.

3. Scientific results*

3.1. In our initial research, 2α -azido- 5α -cholestan-3-one (**3**), readily available from cholestanone (**1**), was subjected to intermolecular ring-closure reactions with various terminal acetylenes. The Cu(I)-catalyzed regioselective cycloadditions afforded exclusively 1,4-disubstituted triazolyl derivatives (**4a**–**j**) in good yields. The catalyst was generated *in situ* by the reduction of CuSO₄·5H₂O with sodium ascorbate. Furthermore, an unusual solvent system (CH₂Cl₂/H₂O) was applied to simplify the reaction protocol, in contrast with the generally used solvents (H₂O/*t*-BuOH, THF, MeCN). Subsequently, reduction of the synthetized 2α -triazolyl compounds (**4a**–**j**) with KBH₄ resulted in two diastereomeric alcohols (**5a**–**j** and **6a–j**), which could be separated by flash chromatography (*Scheme 1*).



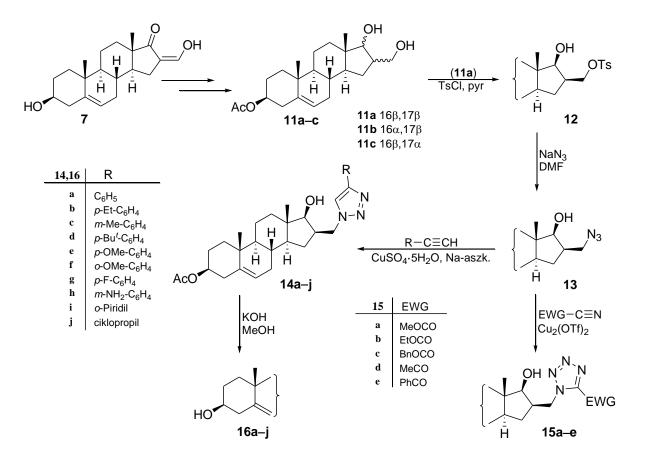


3.2. In the next stage of our work, a diastereomeric mixture of three diols (**11a–c**) was prepared from an earlier synthetized compound (3 β -hydroxy-16-hydroxymethylideneandrost-5-en-17-one, **7**) in a two-step pathway. After separation of the 16 β ,17 β isomer (**11a**), the azido group was introduced by tosylation and subsequent S_N2 substitution with NaN₃ to afford the desired steroidal azide (**13**) in good yield. Several D-ring-substituted androst-5-ene derivatives containing a triazole ring (**14a–j**) were synthetized by the reaction of **13** with

^{*} The numbering of the compounds accords with that in the Ph.D. Thesis

various terminal alkynes through use of the "*click*" chemistry approach. According to our observation, the steroid heterocycles bearing an OH group usually proved to be more potent antiproliferative agents than their analogs containing an OAc group. Thus, the novel triazolyl derivatives (**14a–j**) were deacetylated in alkaline methanol to the corresponding 3β -hydroxy compounds (**16a–j**) (*Scheme 2*).

3.3. Intermolecular [3+2] cycloadditions of the steroid azide (13) with different nitriles containing an electron-withdrawing group (EWG) were carried out to furnish the desired 1,5-disubstituted steroidal tetrazoles (15a–e). It has been found that highly electrophilic nitrile carbon atoms (e.g. acyl cyanides, cyanoformates) and 10 mol% copper(I) catalyst $(Cu_2(OTf)_2 \cdot C_6H_6)$ were required for successful addition (*Scheme 2*).

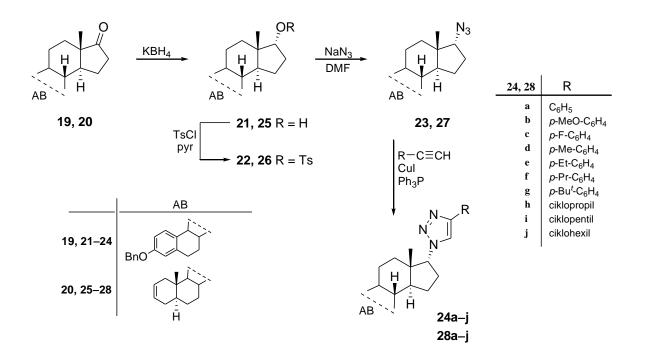


Scheme 2

3.4. For the preparation of steroidal 17α -azides, estrone-3-benzyl ether (**19**) and 5α -androst-2-en-17-one (**20**) were used as starting materials. Stereoselective reduction of the 17-keto group with KBH₄ leading to **21** and **25** was followed by tosylation to give **22** and **26**. The crude products (22, 26) were then used for further nucleophilic substitution with NaN₃ to provide the corresponding 17α -azido compounds (23, 27) (*Scheme 3*).

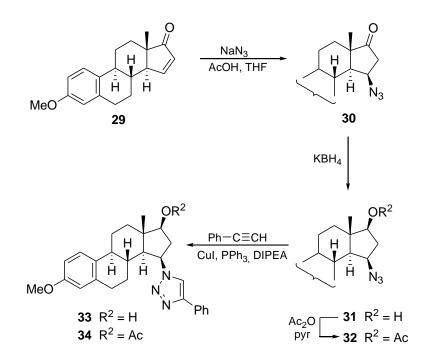
3.5. The Cu(I)-catalyzed azide-alkyne cycloadditions of the isolated 17α -azido derivatives (23, 27) with ten different terminal acetylenes were subsequently carried out with CuI as catalyst (*Scheme 3*).

3.6. It has been found that amine base additive was not required for adequate formation of the Cu-acetylide complex, however dipolar cycloadditions were carried out in refluxing solvent (40 °C) to furnish 17 α -triazolyl compounds (**24a**–**j** and **28a**–**j**). Moreover, a complexing ligand (PPh₃) was employed in order to enhance the activity and to improve the solubility of the catalyst (*Scheme 3*).



Scheme 3

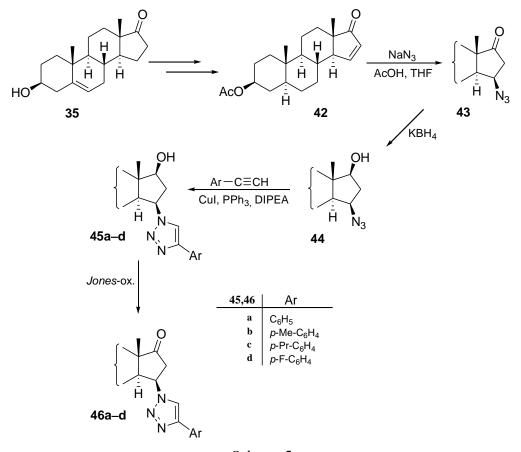
3.7. An azido group was introduced onto the unconventional position 15 β of 3-methoxy-1,3,5(10),15-estratetraen-17-one (**29**) by the 1,4-*Michael* addition of *in situ* generated azoimide. Since β -substituted ketones are often susceptible to elimination and undergo facile transformation to the corresponding enone, azidoketone (**30**) was reduced with KBH₄ so as to avoid this adverse side-reaction. The resultant *cis*-azidoalcohol (**31**) was then reacted with phenylacetylene under various reaction conditions in order to determine the parameters (catalyst, additives, solvent, etc.) needed for optimal yields. The best conversion was found on the use of a catalytic amount of CuI with the simultaneous addition of PPh_3 as stabilizing ligand and excess DIPEA as amine base (*Scheme 4*).



Scheme 4

3.8. After determination of the optimal reaction conditions, an azidoalcohol (44) in the 5 α androstane series, readily available from dehydroepiandrosterone (DEA) in a multistep pathway, was subjected to similar cycloadditions with different aryl-substituted acetylenes. This resulted in steroidal 15 β -*exo*-triazolyl derivatives (45a-d) in yields of 70-75%, independently of the substituent on the alkyne dipolarophile (*Scheme 5*).

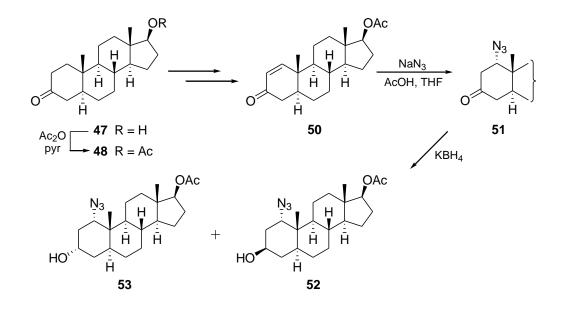
3.9. In this particular case the isolated yields proved to be lower than usual in CuAAC. The lack of full conversion of the starting materials may be attributed to the OH group on C-17, which is *cis* and therefore spatially close to the azide dipole, presumably causing a crowded transition state in the ring closure process. Subsequent *Jones* oxidation of triazolyl alcohols (**45a**–**d**) furnished the corresponding 17-keto analogs (**46a**–**d**) in good yields (*Scheme 5*).



Scheme 5

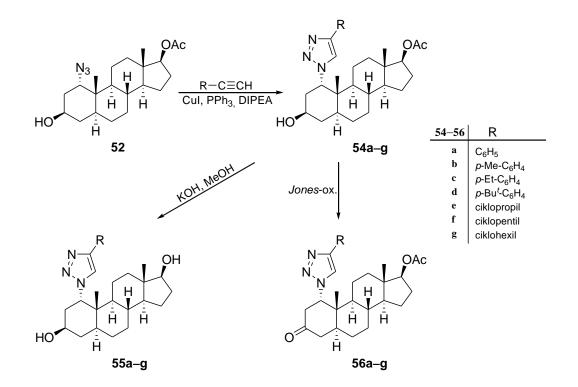
3.10. In a continuation of our work, the starting material applied was 17β -acetoxy- 5α -androst-1-en-3-one (**50**), which is readily available from stanolone acetate (**48**) in a two-step pathway. Subsequent 1,4-*Michael* addition of the azoimide afforded stereoselectively the corresponding 1 α -azido derivative (**51**), which is not surprising considering the steric bulk of the adjacent angular β -methyl group on C-10. The β -substituted ketone (**51**) was then reduced under pHcontrolled conditions to give epimeric azidoalcohols in a ratio of 5:2, and the diastereomeric mixture was separated by column chromatography to yield **52** and **53** (*Scheme 6*).

3.11. Although CuAAC is generally not affected by the steric features of the alkyne and azide components, it has been found that the *trans* (52) and *cis* (53) azidoalcohols displayed considerably different behavior under similar reaction conditions. The cycloadditions of 52 with different aryl- and cycloalkyl-substituted acetylenes furnished steroidal 1α -*exo*-triazolyl derivatives (54a–g) in yields exceeding 90%, independently of the substituents on the alkyne dipolarophile (*Scheme 7*).



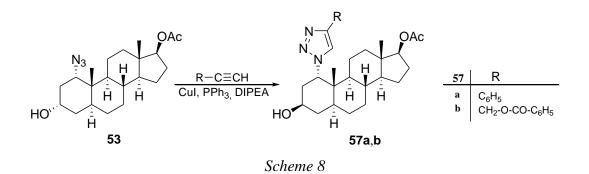
Scheme 6

3.12. The resultant "*click*" products (**54a–g**) were deacetylated in alkaline methanol to the corresponding 3β , 17β -diols (**55a–g**), while the 3-keto analogs (**56a–g**) were also obtained by *Jones* oxidation, during which a slight formation of enone (**50**) was observed (*Scheme 7*).



Scheme 7

3.13. In contrast, the reaction of the *cis*-azidoalcohol (**53**) with phenylacetylene was not complete even after a longer time, and the purified product (**57a**) was obtained in a yield of only 61%. Nevertheless, treatment of substrate **53** with benzoic acid propargyl ester, in which the aromatic ring is situated farther from the reaction center than in phenylacetylene, resulted in the triazolyl derivative (**57b**) in a higher isolated yield (83%). These results suggest that the intermolecular ring closure is significantly influenced by the 3 α -OH group, spatially close to the azide dipole on C-1, and especially by the steric bulk of the alkyne substituent, which presumably causes a crowded transition state in the Cu(I)-catalyzed process (*Scheme 8*).



3.14. In our research, a number of novel *exo*-heterocyclic steroid derivatives were obtained by applying CuAAC, and their structures were confirmed by various spectroscopic methods (IR, MS, ¹H and ¹³C NMR).

3.15. The vast majority of the novel compounds were subjected to *in vitro* pharmacological studies at the Department of Pharmacodynamics and Biopharmacy. The calculated IC_{50} values revealed that several newly-prepared triazolyl derivatives (**45a–c**, **46a–d**, **56a–g**) exhibit substantial antiproliferative activity against malignant human cell lines.

-

Publications directly related to the dissertation

3.

- Z. Kádár, É. Frank, Gy. Schneider, J. Molnár, I. Zupkó, J. Kóti, B. Schönecker, J. Wölfling Efficient synthesis of novel A-ring-substituted 1,2,3-triazolylcholestane derivatives via catalytic azide-alkyne cycloaddition *Arkivoc* 2012, (*iii*), 279–296. Impact factor (2011): 1.252
- Z. Kádár, D. Kovács, É. Frank, G. Schneider, J. Huber, I. Zupkó, T. Bartók, J. Wölfling Synthesis and *in vitro* antiproliferative activity of novel androst-5-ene triazolyl and tetrazolyl derivatives *Molecules* 2011, *16*, 4786–4806.
 Impact factor: 2.386
- 5. É. Frank, J. Molnár, I. Zupkó, Z. Kádár, J. Wölfling Synthesis of novel steroidal 17α-triazolyl derivatives via Cu(I)-catalyzed azide-alkyne cycloaddition, and an evaluation of their cytotoxic activity *in vitro Steroids* 2011, *76*, 1141–1148. Impact factor: 2.829
- 4. Z. Kádár, J. Molnár, Gy. Schneider, I. Zupkó, É. Frank A facile "click" approach to novel 15β-triazolyl-5α-androstane derivatives, and an evaluation of their antiproliferative activities *in vitro Bioorg. Med. Chem.* 2012, *20*, 1396–1402. Impact factor (2011): 2.921
- 5. Z. Kádár, Á. Baji, I. Zupkó, T. Bartók, J. Wölfling, É. Frank Efficient approach to novel 1α-triazolyl-5α-androstane derivatives as potent antiproliferative agents *Org. Biomol. Chem.* 2011, 9, 8051–8057. Impact factor: 3.696

Total impact factor:

4. Lectures and posters related to the dissertation

1. Z. Kádár

Triazolgyűrűt tartalmazó kolesztánvázas vegyületek előállítása 1,3-dipoláris cikloaddícióval *A Szegedi Ifjú Szerves Kémikusok Támogatásáért Alapítvány 10. tudományos előadóülése*, 5. May 2010, Szeged, Hungary

2. D. Kovács, J. Wölfling, Z. Kádár

16β-Triazolilmetil-androsztének szintézise 1,3-dipoláris cikloaddícióval *XXXIII. Kémiai Előadói Napok*, 25–27. October 2010, Szeged, Hungary

- É. Frank, Z. Kádár, J. Wölfling, Gy. Schneider, I. Zupkó Synthesis of novel 1α-triazolyl derivatives in the 5α-androstane series and an evaluation of their antiproliferative activity *in vitro* 14th Asian Chemical Congress, 5–8. September 2011, Bangkok, Thailand (Pg. 486)
- 4. É. Frank, D. Kovács, J. Wölfling, Z. Kádár Regioselective approach to novel steroidal triazoles and tetrazoles by 1,3-dipolar cycloaddition 17th European Symposium on Organic Chemistry, 10–15. July 2011, Crete (P–1.036)
- Z. Kádár, D. Kovács, Gy. Schneider, É. Frank, J. Wölfling Efficient synthesis of novel steroid triazole and tetrazole derivatives using click chemistry approach *German-Austrian-French-Hungarian-Italian Conference in Organic and Biomolecular Chemistry*, 26–29. May 2011, Goslar, Germany (Pg. 52)
- Z. Kádár, K. Fodor, B. Juracsek, Gy. Schneider, J. Molnár, I. Zupkó, J. Wölfling Kolesztánvázas α-azidoketon előállítása és 1,3-dipoláris cikloaddíciói terminális acetilénekkel Vegyészkonferencia és 53. Magyar Spektrokémiai Vándorgyűlés 2010, Hajdúszoboszló, Hungary, Book of Abstracts p. 117.

- Z. Kádár, D. Kovács, Gy. Schneider, J. Wölfling Diszubsztituált triazol és tetrazol gyűrűk kiépítése androszténvázas szteroid azidon *MKE 1. Nemzeti Konferencia*, 22–25. May 2011, Sopron, Hungary (P–12)
- Z. Kádár, D. Kovács, Gy. Schneider, I. Zupkó, É. Frank Synthesis of novel 15β-triazolyl-5α-androstane derivatives as potent antiproliferative agents

13th Tetrahedron Symposium, 25–29. June 2012, Amsterdam (P–1.41)

6. Other publications

- É. Frank, Gy. Schneider, Z. Kádár, J. Wölfling Intramolecular hydro-*N*-alkylation of hydrazones and oxime ethers: synthesis of novel D-secoestrone isoquinuclidines *via* domino 1,5-hydride shift/cyclization *Eur. J. Org. Chem.* 2009, 3544–3553. Impact factor: 3.096
- G. Montsko, A. Váczy, G. Maasz, E. Mernyák, É. Frank, C. Bay, Z. Kádár, R. Ohmacht, J. Wölfling, L. Márk Analysis of nonderivatized steroids by matrix-assisted laser desorption/ionization timeof-flight mass spectrometry using C70 fullerene as matrix *Anal. Bioanal. Chem.* 2009, *395*, 869–874. Impact factor: 3.480
- D. Kovács, Z. Kádár, G. Mótyán, Gy. Schneider, J. Wölfling, I. Zupkó, É. Frank Synthesis, characterization and biological evaluation of some novel 17-isoxazoles in the estrone series *Steroids* 2012, 77, 1075–1085. Impact factor (2011): 2.829

Total impact factor:

9.405

7. Other posters

- Z. Kádár, A. Sárközy, Gy. Schneider, J. Molnár, I. Zupkó, J. Wölfling A 16α-azidoösztron-3-metiléter klikk reakciói terminális acetilénekkel Vegyészkonferencia és 53. Magyar Spektrokémiai Vándorgyűlés 2010, Hajdúszoboszló, Hungary, Book of Abstracts p. 116.
- G. Mótyán, Z. Kádár, Gy. Schneider, É. Frank, J. Wölfling Új típusú, triazol gyűrűt tartalmazó dehidroepiandroszteron származékok előállítása 1,3dipoláris cikloaddícióval *Vegyészkonferencia és 53. Magyar Spektrokémiai Vándorgyűlés* 2010, Hajdúszoboszló, Hungary, Book of Abstracts p. 132.
- I. Zupkó, J. Molnár, Á. Berényi, Z. Kádár, J. Wölfling Antiproliferative action of novel triazole-containing estranes Frontiers in Medicinal Chemistry, Joint German-Swiss Meeting on Medicinal Chemistry 20–23. March 2011, Saarbrücken, Germany (Pg. 78)
- D. Kovács, Z. Kádár, Gy. Schneider, J. Wölfling, I. Zupkó, É. Frank Efficient approach to novel isoxazolyl steroids by Cu(I)-catalyzed 1,3-dipolar cycloaddition 13th Tetrahedron Symposium, 25–29. June 2012, Amsterdam (P–1.42)
- I. Zupkó, J. Molnár, R. Minorics, I. Ocsovszki, Z. Kádár, É. Frank, J. Wölfling Antiproliferative effect and mechanism of action of novel triazole-containing estranes 6th European Congress of Pharmacology, 17–20. July 2012, Granada, Spain (P–425)